



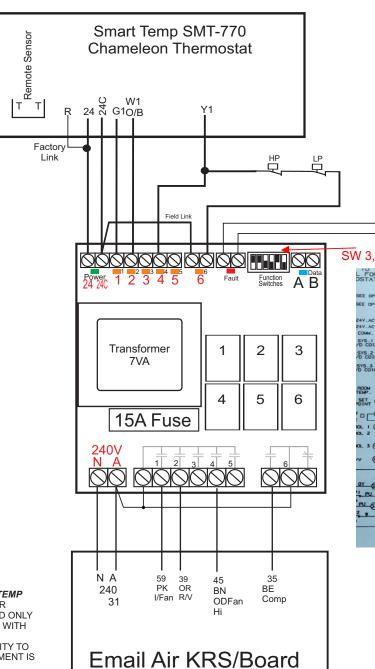
Smart Temp SMT-770 Chameleon

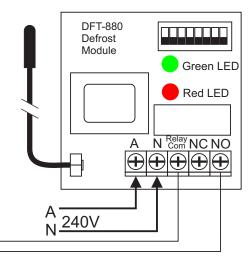
SW 1= OFF SW 2 = ON SW 3 = OFF SW 4 = ON Sw 5 = OFF Sw 6 = Customer Preference SW 7 = Off

Sw8 = Customer Preference

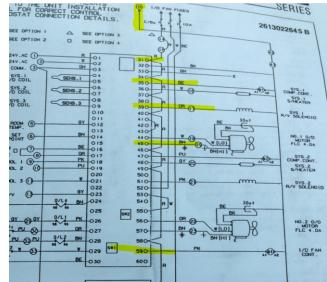
ALL CARE AND DILIGENCE HAS BEEN TAKEN IN THE PREPARATION OF THIS INTERFACE DIAGRAM. SMART TEMP AUSTRALIA PTY LTD WILL ONLY BE RESPONSIBLE FOR DAMAGE CAUSED TO THE SMART TEMP PRODUCT, AND ONLY IF IT HAD BEEN CORRECTLY APPLIED IN ACCORDANCE WITH THE MANUFACTURES INSTRUCTIONS

IT IS THE DEALER / CONTRACTORS SOLE RESPONSIBLITY TO ENSURE CORRECT OPERATION OF THE MAJOR EQUIPMENT IS MAINTAINED.





SW 3.4 & 6 ON





Drawing Revision History SMT-770 Chameleon with Smart Pak6+ 15-08-2024 REV 1.5 By: John K Unit 20. 1488 Ferntree Gully Road Knoxfield Vic 3180

and DFT-880 replacing Emailair KRS Board - Single Stage All care has been taken in the preparation of this drawing however Smart Temp Australia accept no responsibility for damage that may be caused by using this information. This is a guide only.

Ph:(03) 9763 0094 www.thermostat.com.au